# EVERLIGHT ELECTRONICS CO.,LTD.

### **Technical Data Sheet**

# **Chip LED with Right Angle Lens**

### 27-21SYGC/S530-E2/TR8

#### **Features**

- Package in 8mm tape on 7" diameter reel.
- Compatible with automatic placement equipment.
- Compatible with infrared and vapor phase reflow solder process.
- Mono-color type.
- Pb free
- The product itself will remain within RoHS compliant version

### **Descriptions**

- The 27-21 SMD LED is much smaller than lead frame type components, thus enable smaller board size, higher packing density, reduced storage space and finally smaller equipment to be obtained.
- Besides, lightweight makes them ideal for miniature applications. etc.

### **Applications**

- Backlighting in dashboard and switch.
- Telecommunication: indicator and backlighting in telephone and fax.
- Flat backlight for LCD, switch and symbol.
- General use.

### **Device Selection Guide**

| Part No.              | Chip     | E:44 - 1 C-1           | Resin Color |  |
|-----------------------|----------|------------------------|-------------|--|
|                       | Material | Emitted Color          |             |  |
| 27-21SYGC/S530-E2/TR8 | AlGaInP  | Brilliant Yellow Green | Water Clear |  |



Everlight Electronics Co., Ltd.

Device No:SZDSE-271-

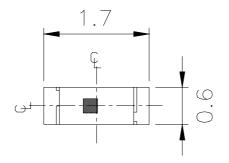
Prepared date: 8-Apr-2009

http://www.everlight.com

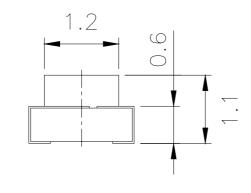
Rev 1

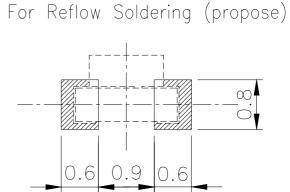
Page: 1 of 9

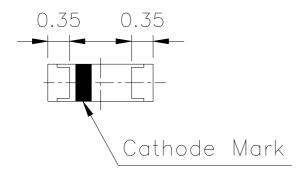
# **Package Outline Dimensions**











**Note:** The tolerances unless mentioned is  $\pm 0.1$ mm, Unit = mm

### **Absolute Maximum Ratings (Ta=25°C)**

| Parameter                              | Symbol            | Rating  | Unit                   |  |
|--|-------------------|---|------------------------|--|
| Reverse Voltage                        | $V_R$             | 5   | V                      |  |
| Forward Current                        | $I_{\mathrm{F}}$  | 25  | mA                     |  |
| Peak Forward Current (Duty 1/10 @1KHz) | $I_{\mathrm{FP}}$ | 60  | mA                     |  |
| Power Dissipation                      | P <sub>d</sub>    | 60  | mW                     |  |
| Electrostatic Discharge(HBM)           | ESD               | 2000  | V                      |  |
| Operating Temperature                  | Topr              | -40 ~ +85   | $^{\circ}\!\mathbb{C}$ |  |
| Storage Temperature                    | Tstg              | -40 ~ +90   | $^{\circ}\!\mathbb{C}$ |  |
| Soldering Temperature                  | Tsol              | Reflow Soldering: 260 °C for 10 sec.<br>Hand Soldering: 350 °C for 3 sec. |                        |  |

# **Electro-Optical Characteristics (Ta=25°C)**

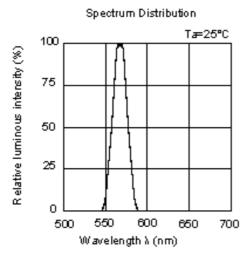
| Parameter                    | Symbol           | Min. | Тур. | Max. | Unit    | Condition            |  |
|------------------------------|------------------|------|------|------|---------|----------------------|--|
| Luminous Intensity           | $I_{\rm v}$      | 16   | 22   |      | mcd     |                      |  |
| Viewing Angle                | 2 θ 1/2          |      | 130  |      | deg     | I <sub>F</sub> =20mA |  |
| Peak Wavelength              | λp               |      | 575  |      | nm      |                      |  |
| Dominant Wavelength          | λd               |      | 573  |      | nm      |                      |  |
| Spectrum Radiation Bandwidth | Δλ               |      | 20   |      | nm      |                      |  |
| Forward Voltage              | $V_{\mathrm{F}}$ | 1.7  | 2.0  | 2.7  | V       |                      |  |
| Reverse Current              | $I_R$            |      |      | 10   | $\mu$ A | V <sub>R</sub> =5V   |  |

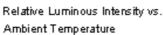
Everlight Electronics Co., Ltd. Device No:SZDSE-271-

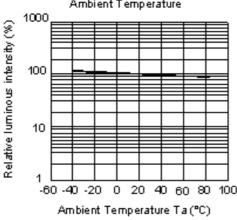
http://www.everlight.com Prepared date: 8-Apr-2009 Rev 1

Page: 3 of 9

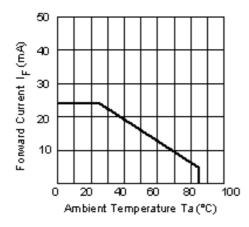
### **Typical Electro-Optical Characteristics Curves**







Forward Current Denating Curve



# Forward Current vs. Forward Voltage Ta=25°C (A) 40 10

2.0

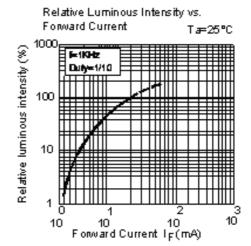
1.6

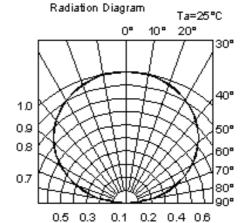
0 ∟ 1.2

Forward Voltage VF(V)

2.4

2.8



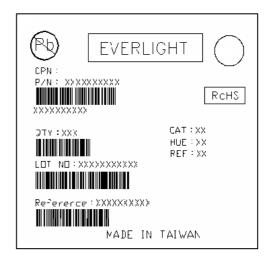


### Label explanation

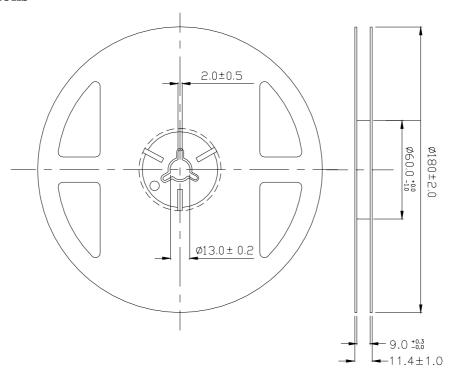
**CAT: Luminous Intensity Rank** 

**HUE: Dom. Wavelength Rank** 

**REF: Forward Voltage Rank** 

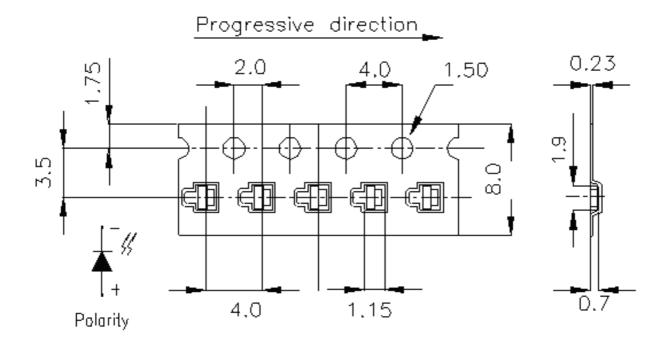


### **Reel Dimensions**



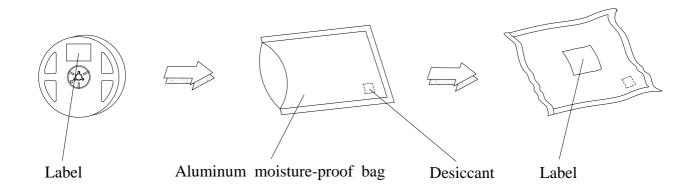
**Note:** The tolerances unless mentioned is  $\pm 0.1$ mm, Unit = mm

# Carrier Tape Dimensions: Loaded quantity 3000 PCS per reel



**Note:** The tolerances unless mentioned is  $\pm 0.1$ mm, Unit = mm

### **Moisture Resistant Packaging**



Everlight Electronics Co., Ltd. Device No:SZDSE-271-

http://www.everlight.com Prepared date: 8-Apr-2009 Rev 1

Page: 6 of 9



### **Reliability Test Items And Conditions**

The reliability of products shall be satisfied with items listed below.

Confidence level: 90%

LTPD: 10%

| No. | Items                               | Test Condition  | Test<br>Hours/Cycles | Sample<br>Size | Ac/Re |
|-----|-------------------------------------|---|----------------------|----------------|-------|
| 1   | Reflow Soldering                    | Temp. : 260°C±5°C<br>Min. 5sec.   | 6 Min.               | 22 PCS.        | 0/1   |
| 2   | Temperature Cycle                   | $H: +100^{\circ}\mathbb{C}$ 15min<br>$\int$ 5 min<br>$L: -40^{\circ}\mathbb{C}$ 15min | 300 Cycles           | 22 PCS.        | 0/1   |
| 3   | Thermal Shock                       | $H: +100^{\circ}\mathbb{C}$ 5min<br>$\int 10 \sec$<br>$L: -10^{\circ}\mathbb{C}$ 5min | 300 Cycles           | 22 PCS.        | 0/1   |
| 4   | High Temperature<br>Storage         | Temp. : 100°C   | 1000 Hrs.            | 22 PCS.        | 0/1   |
| 5   | Low Temperature<br>Storage          | Temp. : -40°€   | 1000 Hrs.            | 22 PCS.        | 0/1   |
| 6   | DC Operating Life                   | $I_F = 20 \text{ mA}$   | 1000 Hrs.            | 22 PCS.        | 0/1   |
| 7   | High Temperature /<br>High Humidity | 85°C / 85%RH  | 1000 Hrs.            | 22 PCS.        | 0/1   |

http://www.everlight.com Prepared date: 8-Apr-2009 Rev 1

Page: 7 of 9

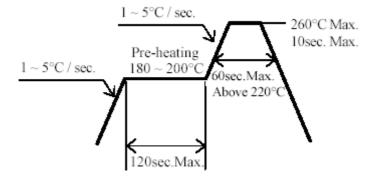
### **Precautions For Use**

1. Over-current-proof

Customer must apply resistors for protection, otherwise slight voltage shift will cause big current change (Burn out will happen).

- 2. Storage
  - 2.1 Do not open moisture proof bag before the products are ready to use.
  - 2.2 Before opening the package: The LEDs should be kept at  $30^{\circ}$ C or less and 90%RH or less.
  - 2.3 After opening the package: The LED's floor life is 1 year under 30°C or less and 60% RH or less. If unused LEDs remain, it should be stored in moisture proof packages.
  - 2.4 If the moisture absorbent material (silica gel) has faded away or the LEDs have exceeded the storage time, baking treatment should be performed using the following conditions.
- 3. Soldering Condition
- 3.1Pb-free solder temperature profile

Baking treatment :  $60\pm5^{\circ}$ C for 24 hours.



- 3.2 Reflow soldering should not be done more than two times.
- 3.3 When soldering, do not put stress on the LEDs during heating.
- 3.4 After soldering, do not warp the circuit board.

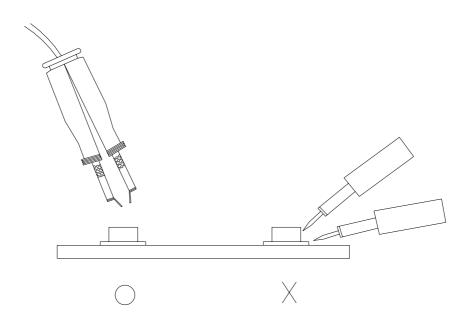


### 4. Soldering Iron

Each terminal is to go to the tip of soldering iron temperature less than  $350^{\circ}$ C for 3 seconds within once in less than the soldering iron capacity 25W. Leave two seconds and more intervals, and do soldering of each terminal. Be careful because the damage of the product is often started at the time of the hand solder.

### 5.Repairing

Repair should not be done after the LEDs have been soldered. When repairing is unavoidable, a double-head soldering iron should be used (as below figure). It should be confirmed beforehand whether the characteristics of the LEDs will or will not be damaged by repairing.



EVERLIGHT ELECTRONICS CO., LTD.

Office: No 25, Lane 76, Sec 3, Chung Yang Rd, Tucheng, Taipei 236, Taiwan, R.O.C Tel: 886-2-2267-2000, 2267-9936

Fax: 886-2267-6244, 2267-6189, 2267-6306

http://www.everlight.com